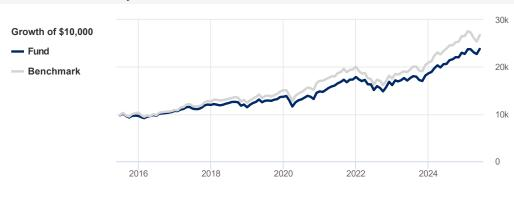
Tangerine Equity Growth Portfolio (INI240) Printed on June 23, 2025

May 31, 2025

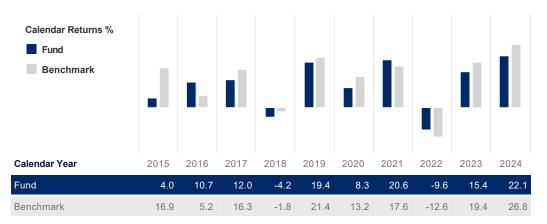
Benchmark Dow Jones Global TR Index (C\$)

Performance Analysis



Trailing Returns %	YTD	1 Mth	3 Mth	6 Mth	1 Yr	3 Yr	5 Yr	10 Yr S	6. Incep*
Fund	4.7	4.8	0.3	3.5	15.6	13.5	13.0	9.1	10.7
Benchmark	0.8	5.4	-2.0	0.9	14.5	15.3	13.2	10.3	8.6
Value Added	3.9	-0.6	2.3	2.6	1.2	-1.9	-0.3	-1.3	2.1

*Simulated performance since inception on November 21, 2011



Investment Objective

This Fund seeks to provide capital appreciation and growth by investing in only equity securities based on a prescribed allocation among three distinct asset classes: Canadian equity, U.S. equity and international equity. The Fund will only invest in equity securities.

Statistics	ľ	May 31, 2025			
	Fund	Benchmark			
Annualized Standard Dev Fixed Income	9.0% Fund	10.2% Benchmark			
YTM	Fund	Delicillar			
Credit Quality	-	-			
Average Maturity	-	-			
Risk Rating	ľ	May 31, 2025			


The chart above shows the volatility level of the fund (based on standard deviation of the fund's total returns since inception).

Medium

High

Portfolio Allocations

Asset Allocations



Sector Allocations

Top Holdings

Low

Top Holdings	% Assets
Total percentage of top 10 holdings	-
Total number of holdings	-

