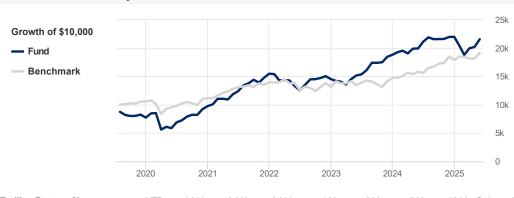
# Marval Guru Fund (India) Class I (MCL400) Printed on June 27, 2025

May 31, 2025

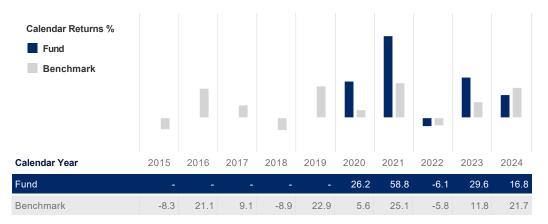
Benchmark S&P/TSX Composite Index TR

### Performance Analysis



Trailing Returns %	YTD	1 Mth	3 Mth	6 Mth	1 Yr	3 Yr	5 Yr	10 Yr S	. Incep*
Fund	-1.9	6.8	14.7	-1.8	8.2	17.5	29.7	-	13.8
Benchmark	7.0	5.6	3.9	3.5	21.0	11.5	14.9	9.0	9.6
Value Added	-9.0	1.2	10.9	-5.3	-12.9	6.0	14.8	-	4.2

\*Simulated performance since inception on May 19, 2019



## Investment Objective

The Marval Guru Fund was created to design a '20year portfolio' which expects to compound while India progresses from an emerging market to a developed economy. The Fund invests in high quality companies with a focus on the small and mid-cap. market, which have the most potential for tremendous compounding over the decades ahead.

	Fund	Benchmark
Statistics	Ν	/lay 31, 2025


	runu	Denchinark
Annualized Standard Dev	16.4%	11.1%
Fixed Income	Fund	Benchmark
YTM	-	-
Credit Quality	-	-
Average Maturity	-	-

Risk Rating	J	May 31, 2025
Low	Medium	High

The chart above shows the volatility level of the fund (based on standard deviation of the fund's total returns since inception).

# Portfolio Allocations

Asset Allocations



#### Sector Allocations

Top Holdings

 Top Holdings
 % Assets

 Total percentage of top 10 holdings

 Total number of holdings

